

## PERFORMANCE HYDRAULIC RELEASE BEARINGS

XClutch now offer a universal style performance hydraulic release bearing (HRB) for motorsport and gearbox conversion applications.

The new HRB was designed in-house at XClutch and incorporates a billet 6061 alloy housing, high quality EPDM rubber seals and a threaded adjustment sleeve (where required) for universal applications.

The HRB is available in kit form for various popular conversion applications and these kits include an adaptor plate and braided clutch and bleeder lines (as required).

| HRB Part<br>Number | Bearing/<br>Clutch Contact<br>Diameter (mm) | Usable<br>Piston Travel<br>(mm) | Adjustability<br>(mm) | Max.<br>Extension<br>Height<br>(mm) | Min.<br>Compression<br>Height (mm) | Mounting Style  | Application                        | Accessories Included  | Replacement<br>Bearing<br>Part No |
|--------------------|---|---------------------------------|-----------------------|-------------------------------------|------------------------------------|---|------------------------------------|---|-----------------------------------|
| CSCCV201           | 51  | 17                              | 16                    | 79                                  | 46                                 | Slide on 25mm nose cone<br>(adjustable height up to 18mm)   | Universal<br>(machine to suit)     | Braided clutch and bleed lines.<br>M8x1.25 + 5/16" guide pins. 25mm<br>bore adjustable sleeve.                                      | TB40004                           |
| CSCCV202           | 65  | 17                              | 16                    | 82                                  | 49                                 | Slide on 25mm nose cone<br>(adjustable height up to 18mm)   | Universal<br>(machine to suit)     | Braided clutch and bleed lines.<br>M8x1.25 + 5/16" guide pins. 25mm<br>bore adjustable sleeve.                                      | TB40017                           |
| CSCCV203           | Flat  | 17                              | 16                    | 81                                  | 48                                 | Slide on 25mm nose cone<br>(adjustable height up to 18mm)   | Universal<br>(machine to suit)     | Braided clutch and bleed lines.<br>M8x1.25 + 5/16" guide pins. 25mm<br>bore adjustable sleeve.                                      | TB40006                           |
| CSCCV204           | 51  | 17                              | 16                    | 79                                  | 46                                 | Slide on 35.3mm nose cone<br>(adjustable height up to 18mm) | GM Muncie, T10,<br>Toyota, Tremec  | Braided clutch and bleed lines.<br>M8x1.25 + 5/16" guide pins. 35.3mm<br>bore adjustable sleeve.                                    | TB40004                           |
| CSCCV205           | 65  | 17                              | 16                    | 82                                  | 49                                 | Slide on 35.3mm nose cone<br>(adjustable height up to 18mm) | GM Muncie, T10,<br>Toyota, Tremec  | Braided clutch and bleed lines.<br>M8x1.25 + 5/16" guide pins. 35.3mm<br>bore adjustable sleeve.                                    | TB40017                           |
| CSCCV206           | Flat  | 17                              | 16                    | 81                                  | 48                                 | Slide on 35.3mm nose cone<br>(adjustable height up to 18mm) | GM Muncie, T10,<br>Toyota, Tremec  | Braided clutch and bleed lines.<br>M8x1.25 + 5/16" guide pins. 35.3mm<br>bore adjustable sleeve.                                    | TB40006                           |
| CSCCV207           | 51  | 17                              | 16                    | 79                                  | 46                                 | Slide on 36.3mm nose cone<br>(adjustable height up to 18mm) | Ford T5,<br>Toploader,<br>Tremec   | Braided clutch and bleed lines.<br>M8x1.25 + 5/16" guide pins. 36.3mm<br>bore adjustable sleeve.                                    | TB40004                           |
| CSCCV208           | 65  | 17                              | 16                    | 82                                  | 49                                 | Slide on 36.3mm nose cone<br>(adjustable height up to 18mm) | Ford T5,<br>Toploader,<br>Tremec   | Braided clutch and bleed lines.<br>M8x1.25 + 5/16" guide pins. 36.3mm<br>bore adjustable sleeve.                                    | TB40017                           |
| CSCCV209           | Flat  | 17                              | 16                    | 81                                  | 48                                 | Slide on 36.3mm nose cone<br>(adjustable height up to 18mm) | Ford T5,<br>Toploader,<br>Tremec   | Braided clutch and bleed lines.<br>M8x1.25 + 5/16" guide pins. 36.3mm<br>bore adjustable sleeve.                                    | TB40006                           |
| CSCCV210           | 51  | 17                              | NA                    | 63                                  | 46                                 | Bolt to custom gearbox adaptor                              | Universal*                         | Locating ring 38-40.5mm.  | TB40004                           |
| CSCCV211           | 65  | 17                              | NA                    | 66                                  | 49                                 | Bolt to custom gearbox adaptor                              | Universal*                         | Locating ring 38-40.5mm.  | TB40017                           |
| CSCCV212           | Flat  | 17                              | NA                    | 65                                  | 48                                 | Bolt to custom gearbox adaptor                              | Universal*                         | Locating ring 38-40.5mm.  | TB40006                           |
| CSCCV-KIT-51       | 51  | 17                              | 16                    | 79                                  | 46                                 | Slide on and bolt on.                                       | Universal*<br>See drawing<br>below | Braided clutch and bleed lines.<br>M8x1.25 + 5/16" guide pins. 25mm,<br>35.3mm and 36.3mm adjustable<br>sleeves. M6 mounting Bolts. | TB40004                           |
| CSCCV-KIT-65       | 65  | 17                              | 16                    | 82                                  | 49                                 | Slide on and bolt on.                                       | Universal*<br>See drawing<br>below | Braided clutch and bleed lines.<br>M8x1.25 + 5/16" guide pins. 25mm,<br>35.3mm and 36.3mm adjustable<br>sleeves. M6 mounting Bolts. | TB40017                           |
| CSCCV-KIT-FLAT     | Flat  | 17                              | 16                    | 81                                  | 48                                 | Slide on and bolt on.                                       | Universal*<br>See drawing<br>below | Braided clutch and bleed lines.<br>M8x1.25 + 5/16° guide pins. 25mm,<br>35.3mm and 36.3mm adjustable<br>sleeves. M6 mounting Bolts. | TB40006                           |

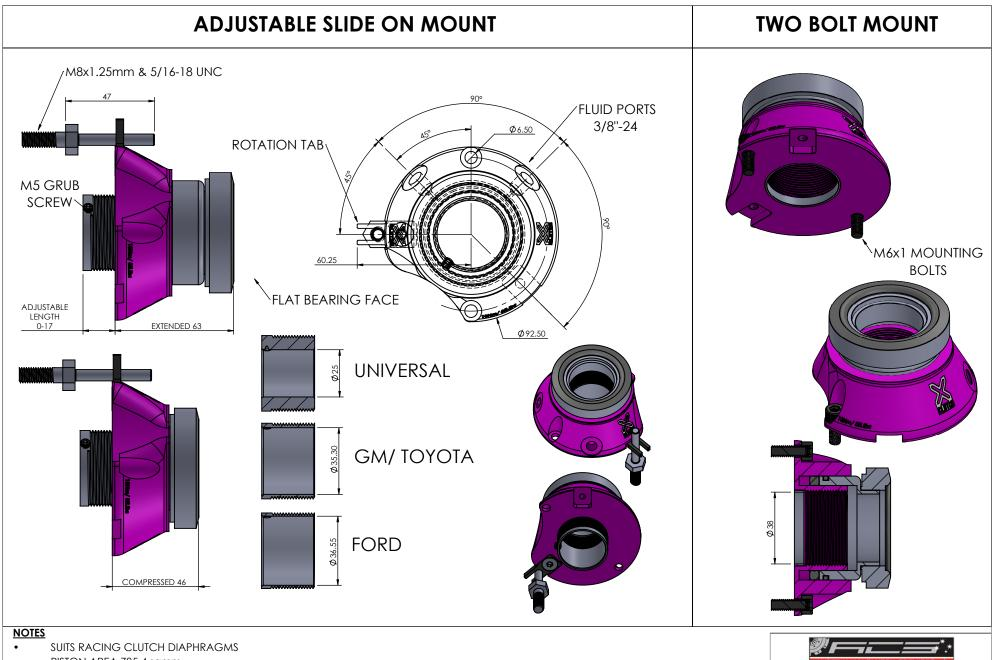
\*Adaptors available to suit a range of OEM gearboxes

For more information, please contact sales@xclutchusa.com

WWW.XCLUTCHUSA.COM



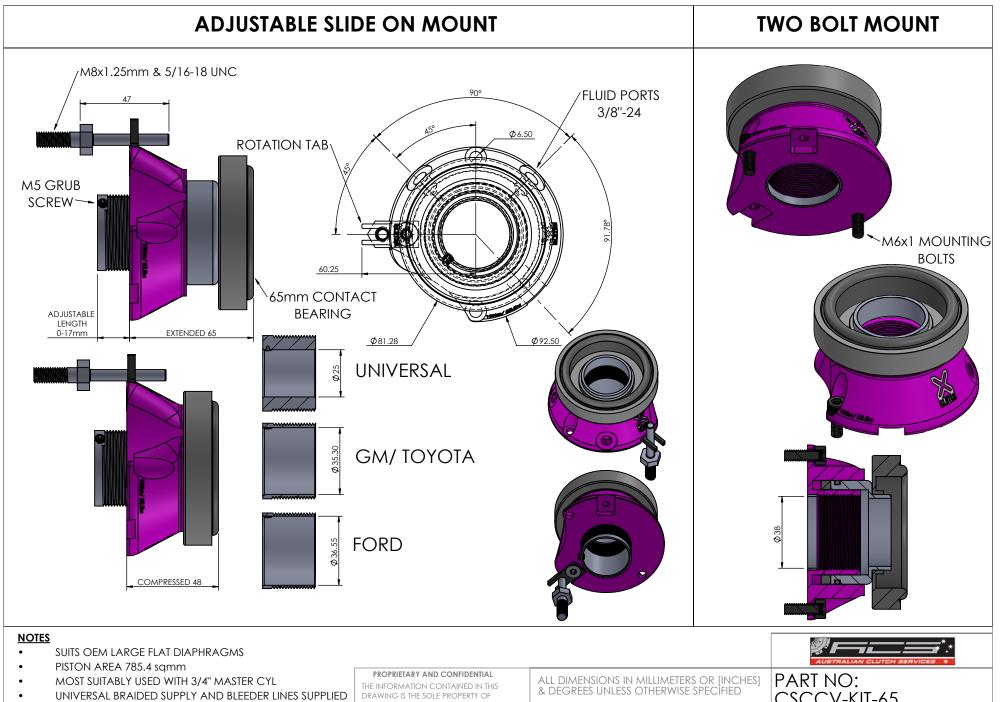




- PISTON AREA 785.4 sqmm
- MOST SUITABLY USED WITH 3/4" MASTER CYL
- UNIVERSAL BRAIDED SUPPLY AND BLEEDER LINES SUPPLIED
  (300mm LONGTO 3/8" JIC FEMALE)
- BLEED PORT ORIENTATION TO BE AS CLOSE TO TOP/ VERTICAL AS POSSIBLE

PROPRIETARY AND CONFIDENTIAL THE INFORMATION CONTAINED IN THIS DRAWING IS THE SOLE PROPERTY OF AUSTRALIAN CLUTCH SERVICES. ANY REPRODUCTION IN PART OR AS A WHOLE WITHOUT THE WRITTEN PERMISSION OF AUSTRALIAN CLUTCH SERVICES IS PROHIBITED.

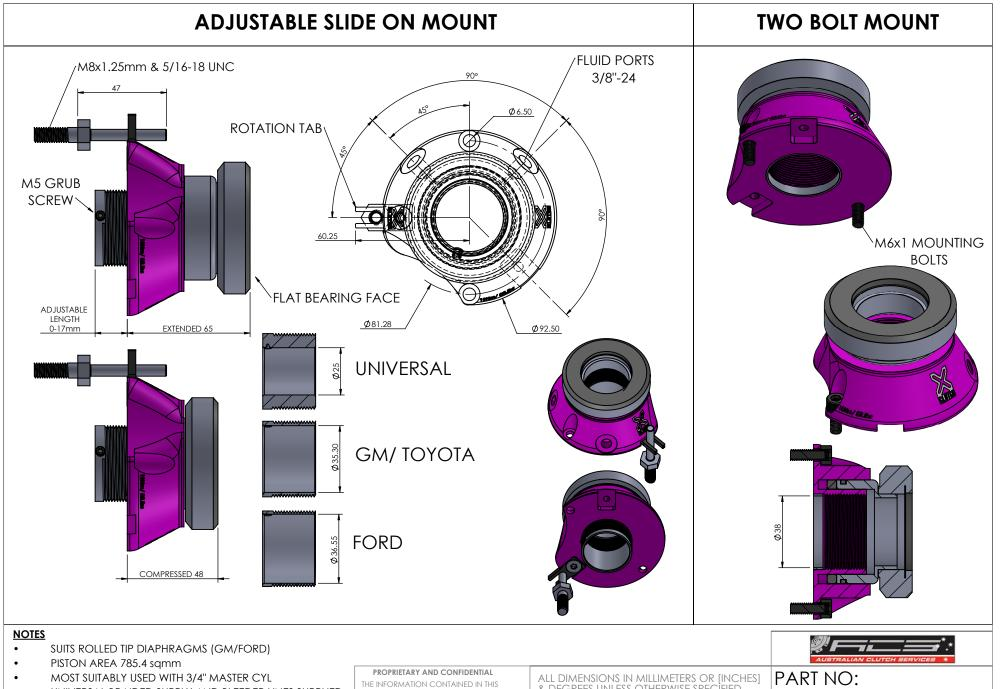
|   |       |      |                          |     | ADSTRALIAN CEDTER SI |                |
|---|-------|------|--------------------------|-----|----------------------|----------------|
| ALL DIMENSIONS IN A<br>& DEGREES UNLESS C |       |      | PART NO:<br>CVCCV-KIT-51 |     |                      |                |
| MATERIAL: 6061& \$45                      |       | NAME | DATE                     | ••• | •••••••              |                |
| do not scale drawing                      | DRAWN | SF   | 12/10/2022               |     | PAGE SIZE A4         | total sheets 3 |



 (300mm LONG TO 3/8" JIC FEMALE)
 BLEED PORT ORIENTATION TO BE AS CLOSE TO TOP/ VERTICAL AS POSSIBLE THE INFORMATION CONTAINED IN THIS DRAWING IS THE SOLE PROPERTY OF AUSTRALIAN CLUTCH SERVICES. ANY REPRODUCTION IN PART OR AS A WHOLE WITHOUT THE WRITTEN PERMISSION OF AUSTRALIAN CLUTCH SERVICES IS

PROHIBITED.

| ALL DIMENSIONS IN A<br>& DEGREES UNLESS C |       |      | PART NO:<br>CSCCV-KIT-65 |  |              |                |
|---|-------|------|--------------------------|--|--------------|----------------|
| MATERIAL: 6061& \$45                      |       | NAME | DATE                     |  |              |                |
| do not scale drawing                      | DRAWN | SF   | 12/10/2022               |  | PAGE SIZE A4 | total sheets 3 |



- UNIVERSAL BRAIDED SUPPLY AND BLEEDER LINES SUPPLIED
  (300mm LONG TO 3/8" JIC FEMALE)
- BLEED PORT ORIENTATION TO BE AS CLOSE TO TOP/ VERTICAL AS POSSIBLE

THE INFORMATION CONTAINED IN THIS DRAWING IS THE SOLE PROPERTY OF AUSTRALIAN CLUTCH SERVICES. ANY REPRODUCTION IN PART OR AS A WHOLE WITHOUT THE WRITTEN PERMISSION OF AUSTRALIAN CLUTCH SERVICES IS PROHIBITED.

| ALL DIMENSIONS IN 1<br>& DEGREES UNLESS ( |       |    | PART NO:<br>CSCCV-KIT-FLAT |  |              |                |
|---|-------|----|----------------------------|--|--------------|----------------|
| MATERIAL: 6061& \$45                      |       |    |                            |  |              |                |
| do not scale drawing                      | DRAWN | SF | 12/10/2022                 |  | PAGE SIZE A4 | total sheets 3 |